BAY AREA TOLL AUTHORITY (BATA)

STATEMENT OF REVENUE AND EXPENSE

Fiscal Year 2024

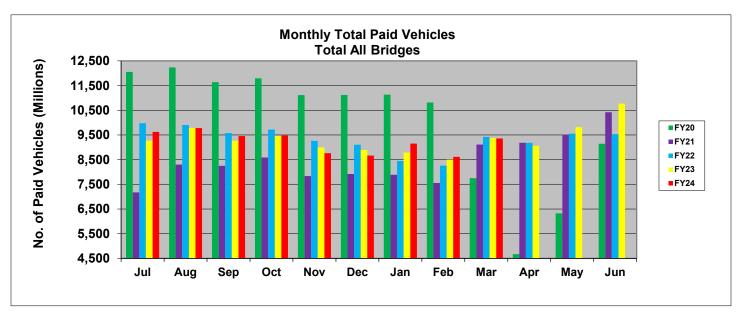
For the Period Ended March 31, 2024

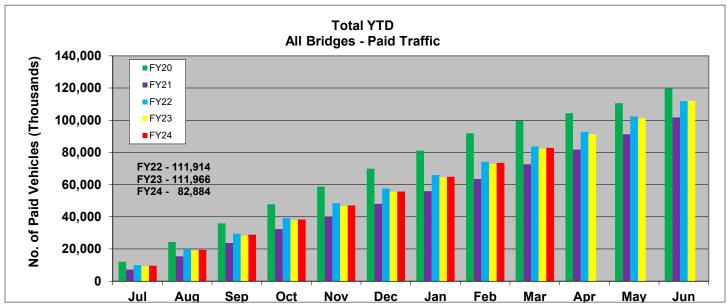
						ANNUAL
	CURRENT	PRIOR YEAR	\$	%	APPROVED	% OF
	ACTUAL	ACTUAL	VARIANCE	VARIANCE	BUDGET	BUDGET
OPERATING REVENUES						
RM1 revenue and Seismic	359,557,741	359,399,912	157,830	0.04%	542,600,000	66.27%
RM2 revenue	76,896,946	76,856,849	40,098	0.05%	117,400,000	65.50%
RM3 revenue	158,562,970	157,659,882	903,088	0.57%	233,600,000	67.88%
Toll revenues collected	595,017,657	593,916,642	1,101,015	0.19%	893,600,000	66.59%
Toll violation revenues	17,445,452	14,047,453	3,397,999	24.19%	26,000,000	67.10%
Other revenues	711,295	511,014	200,282	39.19%	-	
Other operating revenues	18,156,747	14,558,466	3,598,281	24.72%	26,000,000	69.83%
TOTAL OPERATING REVENUES	613,174,404	608,475,108	4,699,296	0.77%	919,600,000	66.68%
OPERATING EXPENSES						
Operating expenses incurred by Caltrans	1,834,122	2,294,558	(460,436)	-20.07%	2,780,000	65.98%
Operating expenses - Transbay JPA	4,501,627	3,565,317	936,310	26.26%	5,969,367	75.41%
Professional fees	40,979,889	33,854,977	7,124,912	21.05%	90,634,900	45.21%
Allocations to other agencies	15,957,744	19,069,615	(3,111,870)	-16.32%	85,830,480	18.59%
Salaries and benefits	12,993,582	12,735,728	257,854	2.02%	19,841,666	65.49%
Other operating expenses	28,297,301	17,791,708	10,505,593	59.05%	61,257,768	46.19%
TOTAL OPERATING EXPENSES	104,564,265	89,311,902	15,252,363	17.08%	266,314,181	39.26%
OPERATING INCOME (LOSS)	508,610,139	519,163,206	(10,553,067)	-2.03%	653,285,819	77.85%
NONOPERATING REVENUES (EXPENSES)						
Other agency reimbursements	11,227,547	9,387,274	1,840,273	19.60%	17,920,000	62.65%
Investment income (charge)	76,198,649	47,947,510	28,251,139	58.92%	62,116,998	122.67%
Build America Bonds (BABs) interest subsidy	51,810,244	53,192,454	(1,382,209)	-2.60%	70,339,448	73.66%
Interest expense	(307,685,255)	(313,470,032)	5,784,777	-1.85%	(546,105,299)	56.34%
Financing fees and bond issuance costs	(5,696,290)	(3,812,918)	(1,883,373)	49.39%	(7,500,194)	75.95%
Distributions to Caltrans for their capital purposes	(5,547,420)	(4,833,589)	(713,831)	14.77%	(8,910,000)	62.26%
Other nonoperating revenues (expenses)	1,254,962	-	1,254,962	100.00%	1,679,646	74.72%
TOTAL NONOPERATING REVENUES (EXPENSES)	(178,437,563)	(211,589,300)	33,151,737	-15.67%	(410,459,401)	43.47%
INCOME (LOSS) BEFORE TRANSFERS	330,172,576	307,573,905	22,598,670	7.35%	242,826,418	135.97%
CONTRIBUTIONS AND TRANSFERS						
Transfers to Metropolitan Transportation						
Commission	(14,725,755)	(10,407,000)	(4,318,755)	41.50%	(19,634,340)	75.00%
Transfer between programs ⁽¹⁾	(132,900,549)	(3,426,924)	(129,473,625)	3778.13%	(194,630,399)	68.28%
TOTAL TRANSFERS	(147,626,304)		(133,792,380)	967.13%	(214,264,739)	68.90%
NET SURPLUS / DEFICIT before depreciation and						
unrealized gain (loss) on investment	182,546,272	293,739,981	(111,193,710)	-37.85%	28,561,679	639.13%

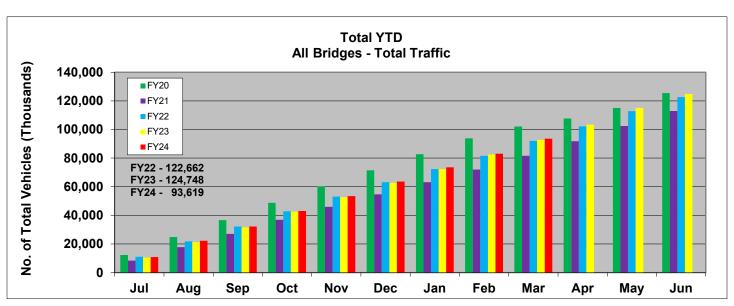
⁽¹⁾ Includes RM2 and RM3 transfers to capital funds

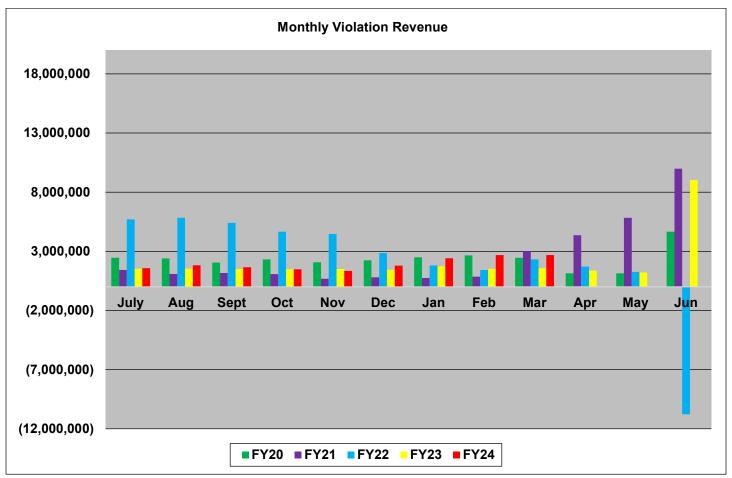
Bay Area Toll Authority Cash and Investment March 31, 2024

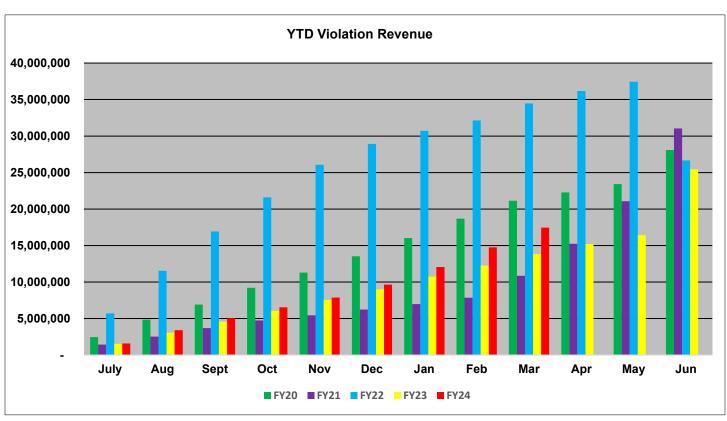
CASH	BALANCE
US Bank Cash - BATA	\$ 3,088,000
Bank of America Checking - FasTrak	5,246,338
Total	 8,334,338
INVESTMENTS*	
Government-Sponsored Enterprises (GSE)	875,170,629
US Treasury	780,334,666
Mutual Funds	568,214,820
Municipal Bonds	16,700,000
CAMP	634,058,437
LAIF	 125,014
Total	2,874,603,567
TOTAL CASH AND INVESTMENTS	\$ 2,882,937,905
* Market values	_
Interest Earnings for March 2024	\$ 8,250,192
Cumulative Earnings FY2023-24	\$ 76,060,105











PURCHASE ORDERS EXECUTED BY DEPUTY EXECUTIVE DIRECTOR \$25,000 - \$200,000

	Mar '24
GOLDEN STAR TECHNOLOGIES	86,147.00
One Year SecureWorks	
ROBERT HALF TECHNOLOGIES	55,000.00
Finance Temporary Staff	
SSP DATA	195,831.00
Premium support and licenses for BATA's firewalls	
SSP DATA	172,571.00
Premium support and licenses for BATA's firewalls	
SSP DATA	26,712.00
Instant replacement and advanced threat protection	
SSP DATA	27,132.00
Technical support for Cisco network	
SHI	134,940.61
Universal directory and adaptive MGA	
STEPHANIE N BEAUCHAI	50,000.00
Investment strategy consulting services	
CUSHMAN & WAKEFIELD	80,000.00
Allied Universal Security Services	
CARAHSOFT TECHNOLOGY	26,700.00
Workiva financial reporting software	
GOVCONNECTION	109,822.46
Microsoft government windows server datacenter	
GOVCONNECTION	55,244.32
Microsoft Azure advisor	
COGENT COMMMUNICATION	35,643.91
Internet Service Provider	
AJILON/ACCOUNTING	40,000.00
Temporary Senior Financial Analyst	
DASHER TECHNOLOGIES	153,979.00
Nutanix support and licensing	
CDW GOVERNMENT INC	30,000.00
Miscellaneous computer supplies	